







SHEAR COMFORT YOU CAN COUNT ON.

Over the years, SunnyBrook and Mobile Scout travel and fifth wheel trailers have satisfied thousands of customers from sea to shining sea. And they keep coming back for more because we give folks what they want - the best value for their money. Every trailer



STORAGE GALORE Titan fifth wheels have a unique frame design that allows for extra large storage compartments.

BAY WINDOWS Select travel and fifth wheel trailer floorplans feature these standard bay windows among the most aerodyfor a more home-like touch and a grander view.

EASY TO TOW Our unique, sloped front end makes the Titan fifth wheel namic available.

we make is loaded with good old-fashioned quality. Our Titan models are designed for those who want a little more. There's nothing else on the market built with this kind of care and attention to detail. Rest assured, a Titan is a sign that you've arrived.

FIETH WHEEL TRAILERS

HIGH-END LUXURY DISGUISED IN A MODERATELY-PRICED PACKAGE.



The Titan fifth wheel trailers look like luxury, with built-in amenities and quality materials. But the high-end quality comes at a surprisingly affordable price. We build our trailers with care and attention. The superior materials we use assure that your Titan will keep towing well and looking good. Titans feature our famous Lite Aluminum Superstructure, which is the best structure in the industry. With a Titan, you get a heavier duty—and more luxurious—trailer than anything else in its price range.

Custom Paint Package show







UPGRADE PACKAGE Corian countertops, solid oak face frames on cabinetry and much more highlight the optional upgrade package.



SINK/CUTTING BOARD Large double sink, single-lever, pull-out faucet and this handy pull-out cutting board (select FW's) are standard. Filtered water system is optional.



30

38 BWQS with a separate sitting room makes living space more flexible.

19

BIG PANTRY Large drawers on solid tracks with real wood fronts have quality written all over them. We don't skimp on the small details either.



LIVING AREA Slide rooms feature solid wood trim and decor, a cabinet for the sound system, flush floor and high-quality furniture.



QUAD ENTRY STEPS They are easy to pull out and put away, but best of all, they make entering and exiting your RV a simple task.







TAKE ALL THE AMENITIES OF HOME WHEREVER YOU ROAM.

You can take it with you. SunnyBrook and Mobile Scout Titan models are outfitted with the best amenities so you can feel at home, even if you're nowhere near it. You can wander to your heart's content without leaving the comforts behind. With standard features that outshine others in its class, the Titan gives you more of what you want. And with highly versatile floorplans and a targeted list of optional equipment, you can set up your Titan just the way you and your family want it.





DETAILS MAKE A DIFFERENCE DAY/NIGHT SHADES Wood door jams are a standard feature and another example of small detailing you just won't find on other brands.

Optional features like our quality day/night shades add a touch of class to a Titan's interior.



33 FKS shown.

TOTAL COMFORT Bedrooms feature queen-width bed with Pillow-Top mattress, optional shirt wardrobes and tasteful color combinations with quality materials as well.

BEAUTY IN DETAILING Dress up your trailer with our optional chrome wheel upgrade. We have a handful of upgrade packages because almost everything's standard!




Les

RADIUS SHOWER This spacious shower comes with a standard vent and light as well as optional radius glass surround doors.



7







ACTUALLY, WE CAME FIRST.

We set our standards high, and so should you. That's why we created and developed the famous Lite Aluminum Superstructure. This ultra-light structure means a smoother ride, less gas consumption, and a stronger body. By the looks of other brands, it's clear that they







THE BEEFIEST FRAME All of our frames feature rugged box steel. Titan fifth wheels, however, are 16" deep at the central framestrongest in the industry!

INSULATION We insulate everything, even the holding tanks and valves. Roofs get R-11 and floor and sidewalls feature R-7 insulation.

BUILT RIGHT All of our travel and fifth wheel trailers feature the original Lite Aluminum Superstructure framing that's made us famous.

thought our idea was pretty good, too. Of course, if you look closer, you'll see they use far less aluminum and structural support. We pioneered the Superstructure over 10 years ago because we care about quality. And the first is still the best.



• Lite Aluminum Superstructure (Best in the Market)

• Thick Box/Tube Steel Frame Chassis for Strength • Most Fifth Wheels Feature 16" Deep Central Frames • 5/8" Tongue-And-Groove Ext.-Grade Plywood Floors Congoleum[®] Residential Vinyl Floor Covering • Nylon Carpeting (FHA Approved) with Rebond Pad • Tapered Aluminum Truss-Type Roof Rafters (16" O/C) Exterior-Grade Plywood Roof Decking • R-7 Fiberglass Floor/Walls and R-11 Roof Insulation • Complete Fome-Cor[®] Insulation (N/A on Gel-Coat Ext.) • Enclosed, Insulated and Heated Fresh Water Tanks

CONSTRUCTION HIGHLIGHTS

• Enclosed Underbelly (on 28' and Larger Fifth Wheels) • Below-Floor Water Tanks for More Inside Storage Solid Oak-Framed Cabinet Doors and Drawer Fronts Cabinet Faces Feature Screwed-Together Construction Oak-Edged Formica Countertops in Kitchen and Bath • One-Piece Fiberglass Tub and Shower Surround 30-Amp Electrical Service w/Detachable Power Cord • Dometic[®] 13.500 BTU Ducted Air Conditioner • MOR/ryde[®] IRE Suspension on Most Fifth Wheel Models







MOR/rvde® IRE SUSPENSION Most FW's come with quality MOR/ryde IRE suspensions. You get a smoother riding and easier towing trailer.



INSULATED/HEATED TANKS Some brands make claims that they insulate their holding tanks, but they don't heat and insulate the valves. We do!


• Dexter® Nev-R-Lube Axles with Sealed Bearings

EASY ACCESS Beyond easy access to dump LP tanks, dump valves, electrical valves and such, you'll notice a systems and more are designed standard enclosed underbelly. It for easier access to make your adventures more enjoyable.





VINYL FLOORING This Congoleum® residential grade vinyl flooring is made to last longer. It is also our standard vinyl floor.



WOOD-LOOK FLOORING The optional, upgraded woodlook flooring is made from a heavy vinyl. It looks just like wood, but it's ultra-durable.



TILE-LOOK FLOORING A ceramic-look vinyl flooring upgrade is also optional. Give your Titan the look of a fine home with this popular option.



ENCLOSED UNDERBELLY

keeps dust and debris out.

OUR WARRANTY A 2-year limited warranty covers trailer's workmanship and parts. OEM items come with their own warranties and coverage periods.



SOLID FOUNDATION Plush, 25-ounce carpet & pad; residential vinyl; 5/8" tongueand-groove ext.-grade plywood; insulation; poly weather barrier.



STANDARD FEATURES & OPTIONAL EQUIPMENT

0

S

CONSTRUCTION

All-Aluminum Bonded Superstructure	S
Tube Steel Chassis	S
5/8" Tongue-And-Groove Exterior-Grade	
Plywood Floors	S
Floor is Bonded and Screwed to Aluminum	
Floor Joist on 16" Centers	S
Tapered Aluminum Truss-Type Roof Rafters	
on 16" Centers	S
Exterior-Grade Plywood Roof Decking	S
R-7 Fiberglass Insulation in Floor and Walls	
and R-11 in Roof	S
Fome-Cor [®] Insulation Board	
(N/A on Gel-Coat Fiberglass Sidewalls)	S

INTERIOR

Congoleum [®] Residential Grade Floor Covering	S
Wood-Look Vinyl Floor Covering Upgrade	0
Ceramic-Look Vinyl Floor Covering Upgrade	0
Nylon Carpeting (FHA Approved) w/Rebond Pad	S
Oak-Edged Counter and Cabinet Tops	S
Mini Blinds	S
Color Coordinated Day/Night Shades	
(Available on Any or All Windows)	0
Solid Oak Framed Cabinet Doors and	
Drawer Fronts	S
Cabinet Faces are Screwed-Together Construction	S
Fifth Wheel Slide Rooms are 6'-3" Interior Height	S
Laundry Chute w/Clothes Basket (28' & Larger FW's)	S
Below-Floor Water Tanks for More Inside Storage	S
Deluxe Interior Upgrade Package Includes:	
Solid Oak Framing on Cabinet Fronts, Corian	
Countertops, Stainless Steel Look Appliances, and	
Fluorescent Lighting (for 30' & Larger FW's)	0

KITCHEN

Large Acrylic Double Sink with Cover	S
Single-Lever Faucet with Pull-Out Sprayer	
on Kitchen Sink	S
Dometic [®] Double-Door Refrigerator	S
Dometic Large Double-Door Refrigerator	0
Ice Maker in Large Refrigerator (N/A in Units	
with Kitchen Slide)	0
Raised Oak Refrigerator Door Panels	S S
Microwave Oven	S
Three-Burner Range and Oven with	
Piezo [®] Ignition	S
Water Filter at Kitchen Sink with Separate Faucet	0
Oak Table and 4 Chairs in Units with Slide Room	0
Waste Basket (Pull-Out on Most Models)	S
Roof Vent	S

Fantastic[®] Fan with Rain Sensor or

	Creat	e-A-Breeze® Fan	
Booth Dinette	Boot	Dinette	

LIVING ROOM

Sofa Bed (Jack-Knife Type)	S
Hide-A-Bed (on Models w/Large Slide Room)	0
Oak End Table	0
Swivel Rocker (One Standard on 28RKFS,	
30RKFS and Bay Window Units)	0
Reclining Swivel Glider Chair	0
Ceiling Fan (FW's only but N/A 24CKFS)	0
Overhead Cabinets in Slide Rooms	S
Lambrequin Window Treatments in Living Room	n S
Wallpaper Border	S
Sofa Pillows	0
Leather Reclining Swivel Glider Chair	0

BATHROOM

Acrylic Bathroom Lavatory Sink	S
Single-Lever Faucet on Lavatory Sink	S
Thetford [®] Foot-Flush Toilet	S
SeaLand [®] Porcelain Toilet with Sprayer Upgrade	0 S
Create-A-Breeze Power Roof Vent	S
Skylight in Tub/Shower	0 S
One-Piece Fiberglass Tub/Shower	S
Radius Tub (29RBS, 30FKS, 33FKS, 33BWS,	
35BWS, 30' and Larger FW's) Radius Tub/	
Shower Requires Glass Shower Door Option	S
Shower Curtain (N/A on Radius Tub/Shower)	S
Folding Tub/Shower Door (N/A on Radius	
Tub and Shower)	0
Shower Option (See Floorplans for Details)	0
Glass Tub/Shower Door (N/A on 26CKS)	0
32" x 32" Shower on 30', 31' and 38' FW's with	
Bedroom Slide and Washer/Dryer (No Other	
Tub/Shower Options)	S
Vinyl Floor Covering	S

BEDROOM

Queen Bed (Width) with Mattress	S
Deluxe Pillow-Top Mattress	S
Calif. King (Width) Bed (72" x 80") in 30'	
and Larger FW's (N/A with Washer/Dryer	
Prep or Installed	0
Deluxe Curtains and Bedspread	S
Deluxe Oak Headboard (Some TT Models)	S
Bedroom Slide-Out (33FKS, 35BWS and 28'	
and Larger Fifth Wheels)	0
Edge-Trimmed Bed Board	S
Piston-Lift Beds (on Queen and King Beds)	S

Shirt Wardrobes (Not All Models, Opt. on TT's)	S
Twin Beds (N/A on Bedroom Slide Models)	0
Wall-Switched Overhead Light	0 S
Fantastic [®] Fan or Create-A-Breeze [®] Roof Vent	0
ENTERTAINMENT	
TV Antenna with Power Booster	S
AM/FM Stereo with CD Player	
(24CKFS and all Travel Trailers)	S
AM/FM Stereo with 5 Disc CD Player and Book	
Shelf Speakers (28' and Larger FW's)	S
Surround Sound AM/FM Stereo with CD	
and DVD (Most Models)	0
Cable TV Hookup and Telephone Jack	S
TV Outlets in Bedroom	S
Satellite Dish	S S O S
Prewire for Satellite to Side of Unit	S
27" Color TV (35BWS and 28' and Larger FW's)	0

SYSTEMS

0101EWI0	
AC/DC Power Converter with Charger	S
Floor-Ducted, Forced-Air Furnace	S
Dual 30 lb. L.P. Tanks with Auto	
Change-Over Regulator	S
Dual 40 lb. L.P. Tanks (on 28' and Larger FW's)	0
LP Quick Disconnect	S O S S
Enclosed, Insulated & Heated Fresh Water Tanks	S
Enclosed, Insulated and Heated Holding	
Tanks (N/A on 26CKS)	S
Atwood [®] Direct-Spark Ignition Gas/Electric	
6-Gallon Water Heater	S
Atwood 10-Gallon Water Heaters (Available	
on 27FKS, 30FKS, 33FKS, 35BWS, 28' and	
Larger Fifth Wheels)	0
Water Heater By-Pass System	0 S S 0 0 S
Dometic [®] 13,500 BTU Ducted Air Conditioner	S
Dometic 15,000 BTU Ducted Air Conditioner	0
Heat Strip for Air Conditioners	0
Cool Air Diverter with All Air Conditioners	S
Washer/Dryer Prep or Installed (33FKS, 35BWS	
TT's and 30' and Larger FW's) Includes	
10-Gallon Water Heater and 50 Amp Service	0
No-Fuss Flush for Black Tank	0 S 0
Generator Prep or Installed (28' & Larger FW's)	0
Electric Fireplace (28' and Larger FW's)	
Requires 50 Amp Service	0
30 Amp Electrical Service with Detachable	
Power Cord	S

50 Amp Service with Detachable Shore Power Cord (Available on Most Models and Standard on

36' and 38' FW's)

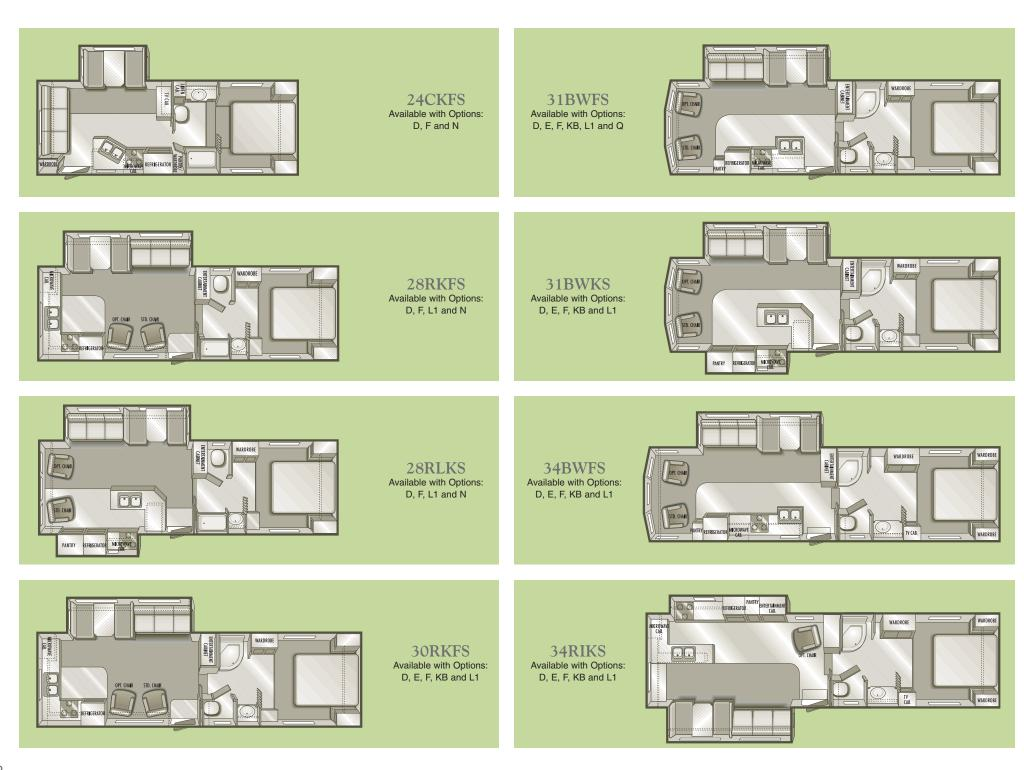
EXTERIOR

EXTERIOR	
.024 Mesa Aluminum Sidewalls (Gel-Coat Fiber-	~
glass Sidewalls Std. on 28' and Larger FW's)	S
Gel-Coat Fiberglass Sidewalls (Standard on	_
28' and Larger FW's)	0
Gel-Coat Fiberglass End Caps (Standard on	_
33' and 35BWS, 28' and Larger FW's)	0
Dead-Bolt Locks on Entry Doors	S
Door Side Patio Light and Front and Roadside	
Setup Lights	S
30" Main Entry Door (Wheelchair Accessible)	S
Lights in Exterior Storage Compartments	S S S
Radius Corner Front Window Awning (TT's)	S
White Framed Radius Doors (Entry, Baggage)	
and on Windows	S
12V Power Front Jacks (Optional on TT's)	S
A&E [®] 8500 Series Awning	S
A&E 9000 Series Awnings with Metal Wrap	С
A&E One-Step Awning	С
Slide Room Awnings	С
Door Bell	\$ \$ 0 0 0 0 0 5 0 8 0 8 0 8 0 8 0 8 0 8 0 8
Leveling Jacks	S
12V Power Rear Stabilizer Jacks (on FW's)	С
Molded Bottle Cover with Hinged Lid (on TT's)	S
Outside Shower	С
Rear Window Stoneguard (on Select Models)	С
Reinforced Rubber Roof with 3/8" Roof Decking	S
Roof Rack & Ladder w/1/2" Plywood Roof Decking	С
Thermopane Windows	С
Safety Glass Windows	С
Deep Tint Windows	С
Deluxe Chrome Steel Wheels	С
Spare Tire, Carrier and Vinyl or Solid Cover	C
Lighted Grab Handle	S
Folding Assist Handle	S
Extended Pin Box on FW's (Std. on 24CKFS)	
Recessed Taillights on Fiberglass End Caps	S
Enclosed Underbelly (on 28' and Larger FW's)	S
Molded Bumper (on 28' and Larger FW's)	0

SAFETY

0

Name Brand Radial Tires	S
All-Wheel Electric Brakes	S
Break-Away Switch	S S
Smoke Detector	S
L.P. Leak Detector	S
GFI Electrical Circuit Protection	S
Dexter® Nev-R-Lube Axles with Sealed Bearings	S
Shock Absorbers (N/A on 26CKS)	S
Shock Absorbers (For 26CKS)	0
MOR-ryde [®] IRE Suspension (N/A 24CKFS, TT's)	S



TITAN FIFTH WHEEL MODEL FLOORPLANS AND SPECIFICATIONS

Titan fifth wheels were designed for you. With large, spacious rooms for living along with copious amounts of easy-to-access storage areas and compartments, Titan fifth wheels are the most well-thought-out product line available. Our variety of slide rooms feature modern, heavy-duty mechanisms. But the best part is, Titans are easy to live with. Choose one that's right for you today.

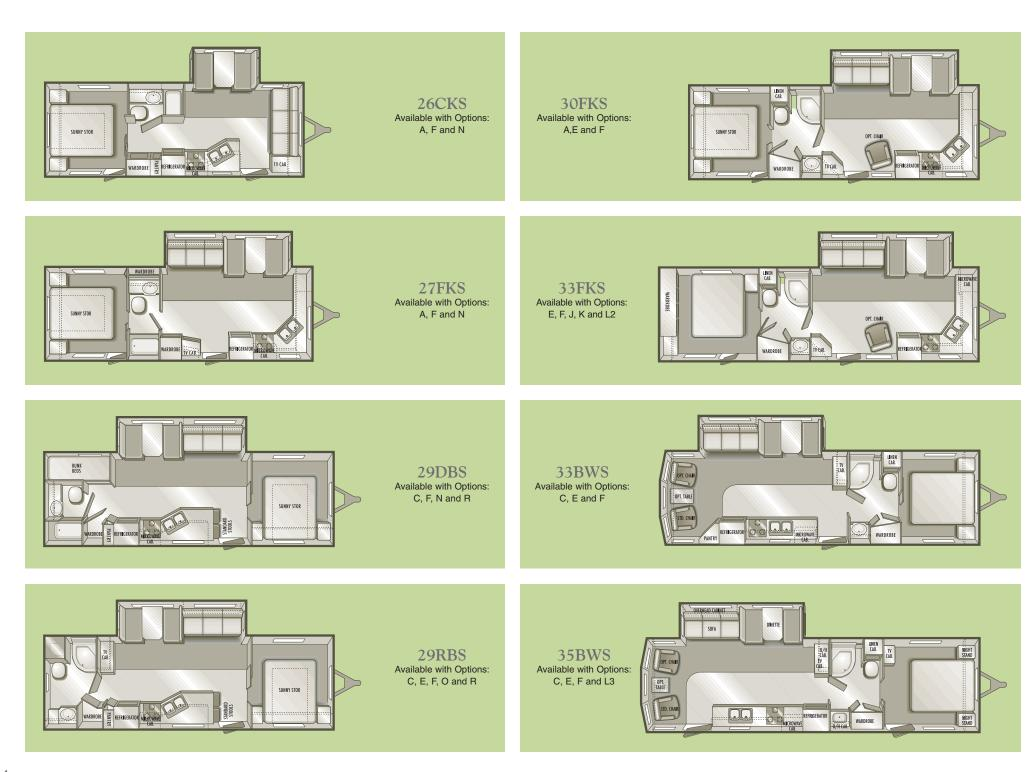
	24CKFS	28RLKS	28RKFS	30RKFS	31BWFS	31BWKS	34BWFS	34RIKS	36BWKS	38BWQS
EXTERIOR LENGTH*	25'- 0"	29'- 11"	29'- 11"	31'- 8"	32'- 6"	32'- 6"	35'- 6"	35'- 6"	35'- 10"	38'- 8"
EXTERIOR HEIGHT**	11'- 10"	12'- 6"	12'- 6"	12'- 6"	12'- 6"	12'- 6"	12'- 6"	12'- 6"	12'- 6"	12'- 6"
EXTERIOR WIDTH	8'- 0"	8'- 2.5"	8'- 2.5"	8'- 2.5"	8'- 2.5"	8'- 2.5"	8'- 2.5"	8'- 2.5"	8'- 2.5"	8'- 2.5"
INTERIOR HEIGHT	7'- 5"	7'- 5"	7'- 5"	7'- 5"	7'- 5"	7'- 5"	7'- 5"	7'- 5"	7'- 5"	7'- 5"
DRY HITCH WEIGHT***	1050	1950	1935	2090	1925	1945	2260	2115	2090	2025
DRY GROSS WEIGHT***	6310	9921	9321	9947	10,062	10,642	10,639	11,277	11,833	13,510
GVWR	8750	15,000	15,000	15,000	15,000	15,000	15,000	15,000	16,000	16,000
CARRYING CAPACITY	2440	5079	5679	5053	4938	4358	4361	3723	4167	2490
AXLES	Dual	Dual	Dual	Dual	Dual	Dual	Dual	Dual	Triple	Triple
TIRE SIZE	ST225/75R15C	ST235/80R16D	ST235/80R16D	ST235/80R16D	ST235/80R16D	ST235/80R16D	ST235/80R16D	ST235/80R16D	ST235/80R16D	ST235/80R16D
HITCH HEIGHT	46"	46"	46"	46"	46"	46"	46"	46"	46"	46"
AWNING SIZE	16'	16'	20'	20'	20'	16'	20'	13'	16'	19'
FURNACE SIZE	25M BTU	31M BTU	31M BTU	35M BTU	35M BTU	35M BTU	35M BTU	35M BTU	40M BTU	40M BTU
DOMETIC GAS/EL. REFER.	Dbl. Door	Dbl. Door	Dbl. Door	Dbl. Door	Dbl. Door	Dbl. Door	Dbl. Door	Dbl. Door	Dbl. Door	Dbl. Door
FRESH WATER CAPACITY	50	60	60	60	60	60	60	60	60	60
BLACK WATER TANK CAP.	41	50	50	50	50	50	50	50	50	50
GRAY WATER TANK CAP.	34	90	90	90	90	90	90	90	90	90
SLEEPING	6	6	6	6	6	6	6	6	6	6

* Measured from center of king pin to rear bumper ** Includes air conditioner on roof *** Does not include optional equipment





OPTION F OPTION N FIFTH WHEEL MODELS TOTAL



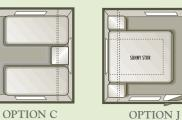
TITAN TRAVEL TRAILER MODEL FLOORPLANS AND SPECIFICATIONS

We know what you want and need in a travel trailer floorplan, which is why we offer such a wide variety of floorplan models. Everyone has particular tastes and needs. Our Titan models provide you with the kind of features and optional configurations you demand, so everyone in the family will be happy. This lineup will exceed your expectations in quality, attention to detailing, comfort and best of all affordability for this level of luxury.

	26CKS	27FKS	29DBS	29RBS	30FKS	33FKS	33BWS	35BWS
EXTERIOR LENGTH*	27'- 10"	28'- 8"	30'- 10"	30'- 10"	30'- 10"	33'- 9"	33'- 9"	35'- 7"
EXTERIOR HEIGHT**	10'- 4"	10'- 9"	10'- 9"	10'- 9"	10'- 9"	10'- 9"	10'- 9"	10'- 9"
EXTERIOR WIDTH	8'- 0"	8'- 0"	8'- 0"	8'- 0"	8'- 0"	8'- 0"	8'- 0"	8'- 0"
INTERIOR HEIGHT	6'- 5"	6'- 5"	6'- 5"	6'- 5"	6'- 5"	6'- 5"	6'- 5"	6'- 5"
DRY HITCH WEIGHT***	785	760	725	695	920	890	950	960
DRY GROSS WEIGHT***	5919	6451	6685	6580	6798	7200	7500	7785
GVWR	7840	9632	9632	9632	9632	10,000	10,000	11,500
CARRYING CAPACITY	1921	3181	2947	3052	2834	2800	2500	3715
AXLES	Dual							
TIRE SIZE	ST225/75R15C	ST225/75R15C	ST225/75R15C	ST225/75R15C	ST225/75R15C	ST225/75R16E	LT225/75R16E	LT225/75R16E
HITCH HEIGHT	23"	23"	23"	23"	23"	23"	23"	23"
OPTIONAL AWNING SIZE	21'	21'	21'	21'	21'	21'	21'	20"
FURNACE SIZE	25M BTU	25M BTU	31M BTU	35M BTU				
DOMETIC GAS/EL. REFER.	Dbl. Door							
FRESH WATER CAPACITY	50	50	50	50	50	50	50	50
BLACK WATER TANK CAP.	41	41	41	41	41	41	41	50
GRAY WATER TANK CAP.	34	69	34	34	69	69	69	50
SLEEPING	6	6	8	6	6	6	6	6

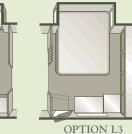
* Measured from center of ball to rear bumper ** Includes air conditioner on roof *** Does not include optional equipment

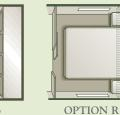














OPTION N Shower

SunnyBrook RV is a member in good standing of the RVIA. All floorplans and specifications contained in this literature are based on the latest product information available at the time of printing. SunnyBrook RV, Inc. reserves the right to make changes to colors, materials, specifications and pricing without notice or obligation. Photography may show optional equipment available at an additional cost. Items used as props in photography are not part of the packages. All liquid capacities and weights are approximate and dimensions are nominal. SunnyBrook reserves the right to make changes and improvements without incorporating these changes into similar models produced at an earlier date.

TRAVEL TRAILER





(574) 825-5250 201 14th Street Middlebury, IN 46540 Printed in the USA © 2004 SunnyBrook RV, Inc

All illustrations and specifications contained in this literature are based on the latest product information available at the time of printing. SunnyBrook RV, Inc. reserves the right to make changes to colors, materials, specifications and pricing without notice or obligation. Photography may show optional equipment available at an additional cost. Items used as props in photography are not part of the packages. All liquid capacities and weights are approximate and dimensions are nominal. SunnyBrook RV reserves the right to make changes and improvements without incorporating these changes into similar models produced at an earlier date. Consult your local, authorized SunnyBrook or Mobile Scout dealer for the latest information and/or changes. SunnyBrook RV is a member in good standing of the RVIA.